# LIHEAP 101: The Basics and Beyond





















## What is LIHEAP?











- Federal program enacted in 1981 to assist low-income households with energy needs.
- Grantees (states, tribes, territories) receive allotments of funds from the federal government.
- Grantees have quite a bit of discretion to determine:
  - How to use funds
  - Which households are income eligible (while staying within federal guidelines)



# Block Grant = Flexibility











### LIHEAP Statute Section 2605(b):

- "The Secretary may not prescribe the manner in which the State will comply with the provisions of this subsection."
  - The subsection contains the 16 assurances

### Block grant regulations at 45 CFR 96.50(e)

- Grantees are primarily responsible for interpreting statute
- Individual grantees may reach different interpretations of the statute
- HHS defers to grantee's interpretation unless it is "clearly erroneous"



## Use of LIHEAP Funds











#### **Assurance One**

- ✓ Conduct outreach and provide assistance
  to help low-income households meet their
  home energy needs
- ✓ Intervene in energy crisis situations
- ✓ Provide low cost weatherization





Most grantees spend the majority of funding on heating and cooling expenses

# LIHEAP Program Components











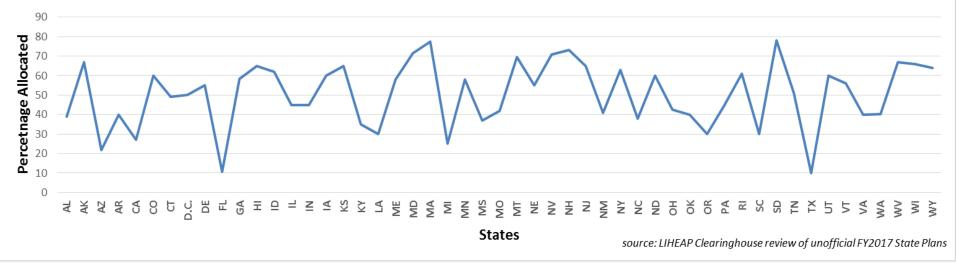
#### Historically speaking:

- Most state and tribal grantees provide heating assistance
- About half of state grantees provide cooling programs

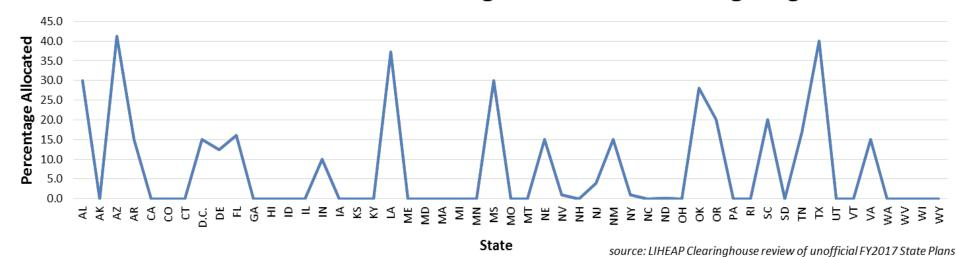
FY 2017: States and Washington DC					
Component	Grantees Planning to Provide				
Heating	51				
Cooling	23				
Crisis	51				
Weatherization	49				
Assurance 16	34				
Source: LIHEAP Clearinghouse review of FY 2017 Plans					



#### FY 2017: State Grantee Percentage Allocated to Heating Program



### FY 2017: State Grantee Percentage Allocated to Cooling Program





## Crisis Assistance











#### LIHEAP Statute Section 2603:

 "The term 'energy crisis' means weather- related and supply shortage emergencies and other household energy-related emergencies."

48 Hours: Intervene to resolve a crisis after eligible household applies

18 Hours: Intervene to resolve a crisis situation that is life threatening

Grantees define crisis and set eligibility criteria





## Crisis Assistance



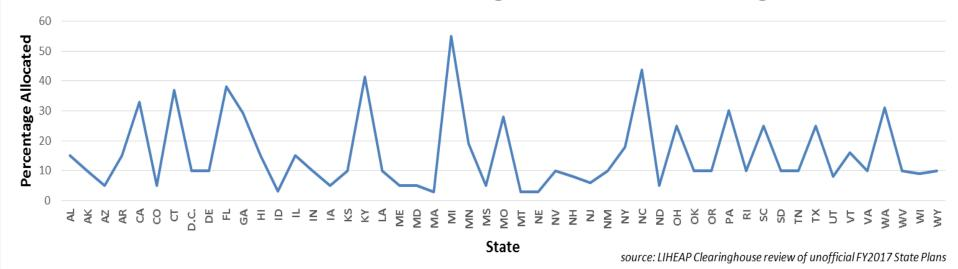








#### FY 2017: State Grantee Percentage Allocated to Crisis Program



For more on crisis programs, see this report:





## Weatherization



- Optional: Up to 15% of funds or 25% with waiver
- Most state grantees provide weatherization.
- For many state grantees, same state agency administers the LIHEAP and DOE weatherization programs






Photo courtesy of NCAT's Energy Corps Program

## Weatherization



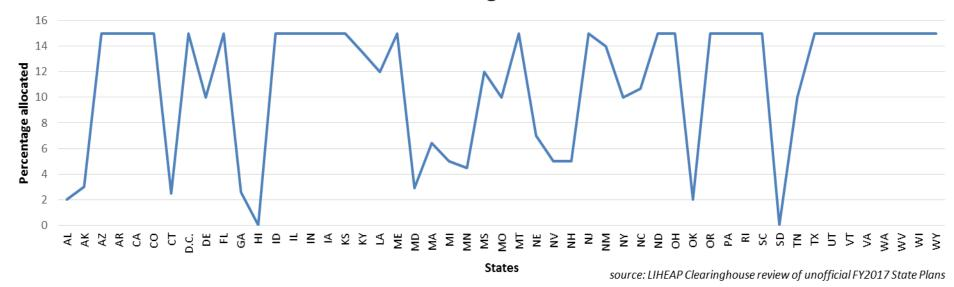








#### FY2017: State Grantees Percentage Allocated to Weatherization



For more on crisis programs, see this report:





Report

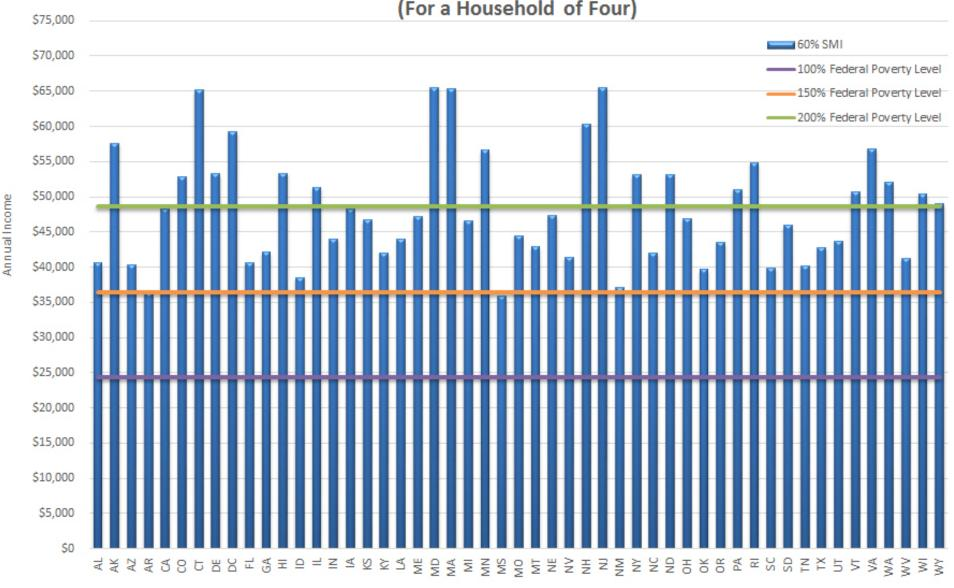
**JULY 2016** 

**Weatherization: Coordinating** LIHEAP and WAP



**Resources for Coordinating** 





https://www.acf.hhs.gov/ocs/resource/liheap-im-2016-03-state-median-income-estimates-for-optional-use-in-ffy-2016-and-mandatory-use-in-ffy-2017

# Categorical Eligibility











Can decide some households are automatically eligible for LIHEAP if at least one member is enrolled in one of these programs:

**TANF** 

**SNAP** 

Supplemental Security Income

Means-Tested Veteran Programs



## LIHEAP Benefits











**Assurance 5:** Requires highest benefits go to:

### Households with lowest incomes

**Highest energy costs** 

**Highest energy needs** 



Must take household size into account



# Payment Matrix and Benefits







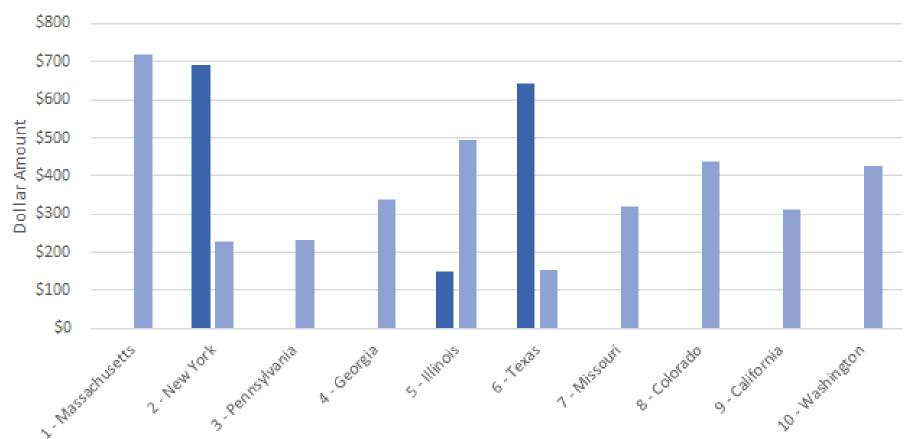




		_		4.0						
Propane		\$2,160		Annual consumption						
Vendor			1.6		per	1350 Gallons			FY 2017	
	<b>\$</b> 0 - 6199	6200-12399	12400-18599	18600-24799	24800-30999	31000-37199	37200-43399	43400-49599	49600-55799	55800-61999+
1	40%	35%	30%	25%	20%					
	864	756	648	540						
2	45%	40%	35%	30%	25%					
	972	864	756	648	540					
3	50%	45%	40%	35%	30%	25%				
	1080	972	864	756	648	540				
4	55%	50%	45%	40%	35%	30%	25%			
	1188	1080	972	864	756	648	540			
5	60%	55%	50%	45%	40%	35%	30%	25%		
	1296	1188	1080	972	864	756	648	540		
_	65%	60%	55%	50%	45%	40%	35%	30%	25%	
6	1404	1296	1188	1080	972	864	756	648	540	
7	70%	65%	60%	55%	50%	45%	40%	35%	30%	25%
	1512	1404	1296	1188	1080	972	864	756	648	540
8	75%	70%	65%	60%	55%	50%	45%	40%	35%	30%
	1620	1512	1404	1296	1188	1080	972	864	756	648

Benefit levels are determined by taking a percentage of the average annual consumption and considering household size and income.





LIHEAP Regions by Liaison

Average Benefits per Household - Cooling

Average Benefits per Household - Heating

Source: LIHEAP Performance Management Website: https://liheappm.acf.hhs.gov/



## Who Administers LIHEAP?



**Assurance 6:** If grantees use local administrative agencies, they must give special consideration to agencies that received funding under the Economic Opportunity Act of 1964 for low-income energy assistance or weatherization services.

State Grantees' Use of Local Administering Agencies (2017)							
Community Action Agencies	30						
County Government/Welfare Offices	12						
Local Non-Profits	13						
Central State Office	24						

Source: LIHEAP Clearinghouse review of 2017 plans

Tribes and Territories: Generally through a centralized office



# Measuring Impact











#### Performance Measurement Data Collection (States Only)

- Data for three Performance Measures:
  - Benefit Targeting Index and
  - Energy Burden Reduction Index
  - Preventing Loss of Home Energy Service
  - Restoring Home Energy Service
- Grantees have been building relationships with energy providers and getting procedures in place to gather and report.



# Performance Management Website













#### Welcome to the LIHEAP Performance Management Website!

This website provides resources, tools, and a dynamic Data Warehouse to help local program administrators, policymakers, and the public access performance management information and performance measurement data for the Low Income Home Energy Assistance Program (LIHEAP).





Performance Management website: <a href="https://liheappm.acf.hhs.gov/">https://liheappm.acf.hhs.gov/</a></a>
LIHEAP Virtual Library: <a href="https://liheappm.acf.hhs.gov/assessment/#nbb">https://liheappm.acf.hhs.gov/assessment/#nbb</a>

## Additional Resources Needed

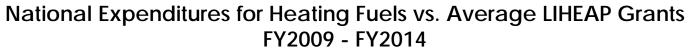


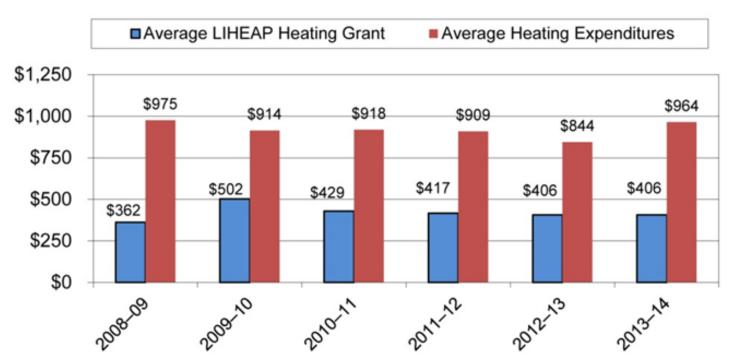












Source: AARP Public Policy Institute, Winter Heating Costs Report, (January 2015)



# Non-Federal Leveraging





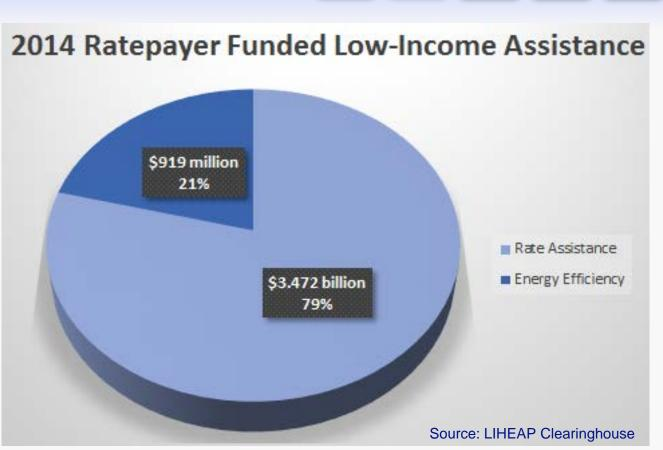






Some non-federal sources pre-date LIHEAP itself.

For more, see profiles at: <a href="https://liheapch.ac">https://liheapch.ac</a> f.hhs.gov/dereg.ht





# Contact the Clearinghouse











LIHEAP Clearinghouse <a href="https://liheapch.acf.hhs.gov/">https://liheapch.acf.hhs.gov/</a>

Erin Steuer, Project Director erins@ncat.org

Marisa Larson, Program Specialist marisal@ncat.org

Allen Puckett, Program Specialist <u>allenp@ncat.org</u>



National Energy Assistance Referral 1-866-674-6327

energyassistance@ncat.org



