Pennsylvania LIHEAP FY2023 State Profile

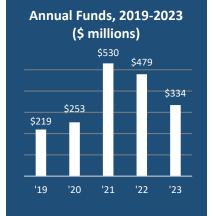


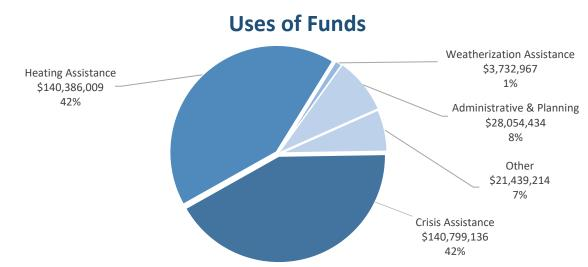
% of State Income-Eligible Population Served

36%

State Income-Eligible Population

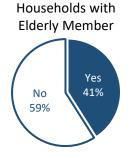
870,599

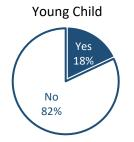




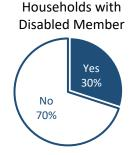
The Other category consists of: Carryover to FY2024 (\$14,174,042) Nominal Payments (\$7,265,172)

Vulnerable Recipient Households





Households with





Households with Any

Types of Assistance

Heating Assistance served 312,165 households with reported average benefits of \$450.

Winter Crisis Assistance served 98,771 households with reported average benefits of \$1,005.

Weatherization Assistance served 400 households with a calculated average benefit of \$9,332.